

Daily Derivatives & Market Report

CONTENTS

Page No.	Particulars
2	Market Summary
3	Nifty Futures – Derivatives Snap
4	Bank Nifty Futures – Derivatives Snap
5	Activity in Nifty Options
6	What do Nifty Technical suggest
7	Derivative Analysis
8	Disclaimer

Index Trend Analysis

Pivot(Daily)	Close	S2	S1	Pivot	R1	R2	Daily	Weekly	Monthly
Nifty	10829	10551	10690	10776	10916	11002	Sell	Sell	Buy
Sensex	36701	35832	36267	36537	36972	37242	Sell	Sell	Buy
Nifty Futures	10855	10561	10708	10794	10941	11027	Sell	Sell	Buy
Bank Nifty	26959	26262	26610	26909	27257	27556	Sell	Sell	Buy
CNX IT	15817	15543	15680	15776	15913	16010	Buy	Buy	Buy
CNX Midcap	15354	14820	15087	15243	15510	15666	Sell	Sell	Neutral
CNX Small Cap	5243	5068	5156	5202	5290	5336	Sell	Sell	Sell



Market Summary

Domestic Indices	Close	Points	% Chg
SENSEX	36701.2	228.2	0.6
NIFTY	10829.4	88.0	0.8
MIDCAP	13202.1	121.5	0.9
SMLCAP	12186.1	66.7	0.6
BSEFMC	10706.4	-90.1	-0.8
AUTO	15728.0	238.3	1.5
POWER	1861.1	18.0	1.0
REALTY	1886.7	14.8	0.8
BSE IT	15969.2	148.4	0.9
BANKEX	30444.2	-94.1	-0.3
OILGAS	12817.1	415.2	3.4
METAL	8486.0	285.9	3.5

Currency Futures	Close	Pre. Pts	% Chg
28-Aug-19 EUR-INR	79.32	79.58	-0.33
28-Aug-19 USD-INR	71.70	71.83	-0.17
28-Aug-19 GBP-INR	87.57	87.37	0.23
28-Aug-19 JPY-INR	67.22	67.46	-0.35

Advance/ Decline	Adv	Dec	Un Ch.
NSE	1041	799	90
BSE	1309	1145	130

FII/DII Capital Mkt*	Buy	Sell	Net
FII	4365	6102	(1737)
DII	4151	2602	1548

^{*}NOTE: - FII AND DII data figure is provisional

Market Commentary

Indian equity bourses staged recovery to end higher on the last trading day of the week. The start of the day was negative, as credit rating agency ICRA estimated that India's gross domestic product (GDP) growth may ease to 5.5-6 percent in the first quarter (April-June) of the fiscal year 2019-20, amid a slowdown in the expansion of industry and agriculture. Domestic sentiments remained subdued during first half of the session, amid reports that Chief Economic Adviser (CEA) Krishnamurthy Subramanian virtually ruled out a major stimulus package for the economy, saying profit is private, losses are public is not good economics. He said sunrise and sunset phases for industry are usual and expecting the government to support industry in sunset phases can be morally hazardous.

But, in the second half of the session, key indices gained the traction, following firm global markets. Domestic sentiments got a boost, as the Central Board of Direct Taxes (CBDT) said that small startups with turnover up to Rs 25 crore will continue to get the promised tax holiday as specified in Section 80-IAC of the Income Tax Act, 1961 (the Act), which provides deduction for 100 per cent of income of an eligible start-up for 3 years out of 7 years from the year of its incorporation. Market participants also took support with reports that the commerce ministry will soon come out with a new foreign trade policy, with an aim to simplify procedures for exporters and importers besides providing incentives to boost outbound shipments.

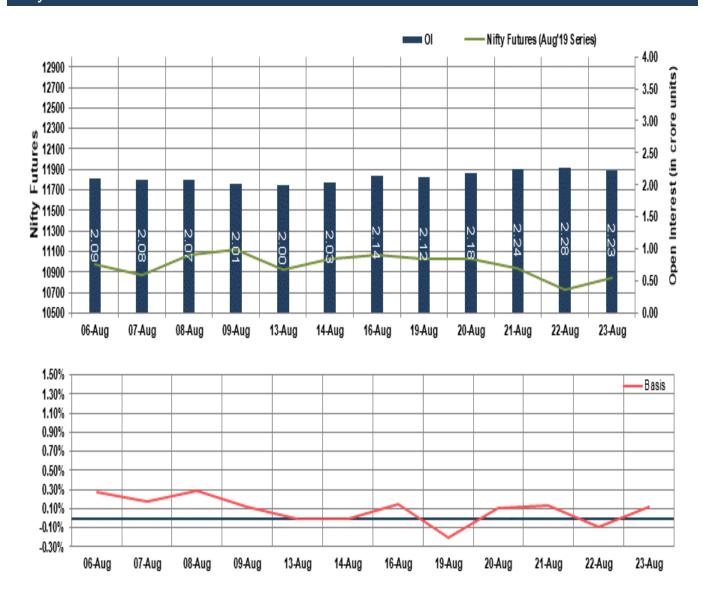
Market Turnover & FII Derivative Data

Market TO	Current	Previous	Net%
BSE CASH	2201	3916	(44)
NSE CASH	33682	32956	2
NSE FO	1043154	2517205	(59)

FII Derivatives	Buy	Sell	Net
Ind. Futures	6054.54	5626.44	428
Ind. Options	216665	218671	(2006)
Stk. Futures	16964	16537	427
Stk. Options	8685	8785	(100)

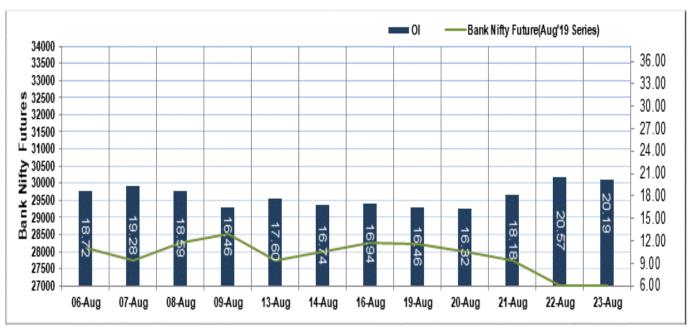


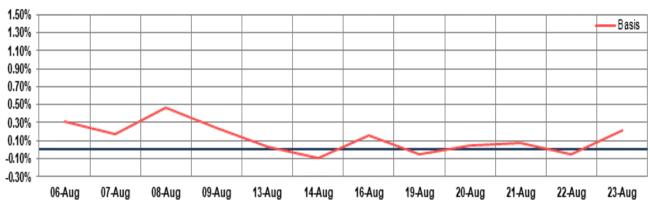
Nifty Futures





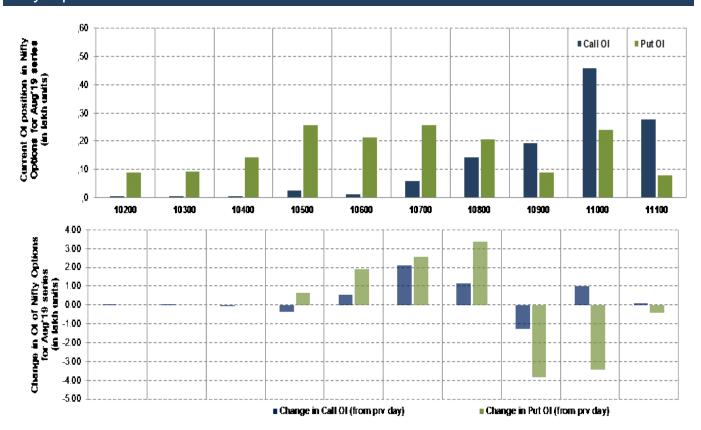
Bank Nifty Futures







Nifty Options



Note – Change in OI of Nifty Options refers to change from previous trading day Source-NSE, SIHL Derivatives Research (Institutional Equities)

- → Among Nifty calls 11,000 SP from the Aug month expiry was the most active call with an addition of 0.10 million in open interest.
- → Among Nifty puts, 10,500 SP from the Aug month expiry was the most active put with an addition of 0.07 million open interests.
- → The maximum OI outstanding for Calls was at 11,000 SP (5.00mn) and that for Puts was at 10,500 SP (2.60mn)



Nifty Technical & Indices Levels



Nifty Cash prices have settled at 10829.35 up by 0.82 percent from the previous close. On the upper side it has resistance of 10900 and 10950 levels, while lower side it has support of 10750 and 10700 levels. Intraday traders should be cautious and take position accordingly.



Fresh Longs ↑ Open Interest ↑ Price							
Scrip	Prev. OI	Cur. OI	% Chg. OI	LTP	Price % Chg		
CHOLAFIN	36,35,000	41,30,000	13.62	260.55	4.47		
IDEA	42,49,28,000	47,98,92,000	12.93	5.80	10.48		
UPL	1,23,19,200	1,35,32,400	9.85	548.00	5.74		
TECHM	1,23,96,000	1,35,45,600	9.27	688.30	1.03		
Short-Covering → Open Interest	Price						
Scrip	Prev. OI	Cur. OI	% Chg. OI	LTP	Price % Chg		
LICHSGFIN	1,04,37,900	97,63,600	-6.46	423.80	2.19		
TATAELXSI	21,21,000	19,75,800	-6.85	649.25	7.14		
BANKINDIA	2,67,96,000	2,47,62,000	-7.59	64.75	4.02		
GRASIM	1,15,83,750	1,06,71,000	-7.88	719.55	4.50		
Fresh Shorts ↑ Open Interest ↓ P							
Scrip	Prev. OI	Cur. OI	% Chg. OI	LTP	Price % Chg		
L&TFH	2,54,25,000	3,19,77,000	25.77	90.30	-2.90		
ICICIBANK	7,39,17,250	8,28,76,750	12.12	396.00	-0.93		
INDUSINDBK	92,10,000	1,02,45,200	11.24	1313.05	-1.53		
NESTLEIND	3,75,050	4,10,900	9.56	12462.10	-0.06		
Long Unwinding ◆ Open Interest	→ Price						
Scrip	Prev. OI	Cur. OI	% Chg. OI	LTP	Price % Chg		
APOLLOHOSP	13,36,500	13,14,500	-1.65	1437.00	-0.66		
TORNTPHARM	5,23,500	5,11,500	-2.29	1664.00	-0.15		
STAR	26,59,200	25,94,400	-2.44	377.20	-0.12		
TITAN	1,38,63,000	1,44,42,000	4.18	789.95	1.42		



Disclaimer:

The Information provided by SMS or in newsletter or in any document has been prepared by Shah Investor's Home Ltd (SIHL). The Information provided by SMS or in newsletter does not constitute an offer or solicitation for the purchase or sale of any financial instrument or as an official confirmation of any transaction. The information contained herein is from publicly available data or other sources believed to be reliable, but we do not represent that it is accurate or complete and it should not be relied on as such. SIHL or any of its affiliates/ group companies shall not be in any way responsible for any loss or damage that may arise to any person from any inadvertent error in the information contained in this report or SMS. This Information provided by SMS, reports or in newsletter is provided for assistance only and is not intended to be and must not alone be taken as the basis for an investment decision. The user assumes the entire risk of any use made of this information. Each recipient of this Information provided by SMS, report or in newsletter should make such investigation as it deems necessary to arrive at an independent evaluation of an investment in the securities of companies referred to in this information provided by SMS, report or in newsletter (including the merits and risks involved), and should consult his own advisors to determine the merits and risks of such investment. The investment discussed or views expressed may not be suitable for all investors. This information is strictly confidential and is being furnished to you solely for your information.

The information should not be reproduced or redistributed or passed on directly or indirectly in any form to any other person or published, copied, in whole or in part, for any purpose. The information provided by report or SMS is not directed or intended for distribution to, or use by, any person or entity who is a citizen or resident of or located in any locality, state, country or other jurisdiction, where such distribution, publication, availability or use would be contrary to law, regulation or which would subject SIHL and affiliates/ group companies to any registration or licensing requirements within such jurisdiction. The distribution of this Information provided by SMS or in newsletter in certain jurisdictions may be restricted by law, and persons in whose possession this Information provided by SMS or in newsletter comes, should inform themselves about and observe, any such restrictions. The information given or Information provided by SMS, report or in newsletter is as of the date of the issue date of report or the date on which SMS provided and there can be no assurance that future results or events will be consistent with this information. This information is subject to change without any prior notice. SIHL reserves the right to make modifications and alterations to this statement as may be required from time to time. However, SIHL is under no obligation to update or keep the information current.

Nevertheless, SIHL is committed to providing independent and transparent recommendation to its client and would be happy to provide any information in response to specific client queries. Neither SIHL nor any of its affiliates, group companies, directors, employees, agents or representatives shall be liable for any damages whether direct, indirect, special or consequential including lost revenue or lost profits that may arise from or in connection with the use of the information. Past performance is not necessarily a guide to future performance. The disclosures of interest statements incorporated in the Information provided by SMS, report or in newsletter are provided solely to enhance the transparency and should not be treated as endorsement of the views expressed in the report. The analyst for this report certifies that all of the views expressed in this report accurately reflect his or her personal views about the subject company or companies and its or their securities, and no part of his or her compensation was, is or will be, directly or indirectly related to specific recommendations or views expressed in this report.

About Us:

Shah Investor's Home Ltd (SIHL) is an ISO 9001:2008 Certified financial Services Company established in 1994 at Ahmadabad, Gujarat. Customer satisfaction is guaranteed through our diversified product portfolio, professional management and customer first attitude. SIHL was the first broking house in Gujarat with membership in National Securities Depository Ltd (NSDL) and was the first broking name providing services in NSE F&O in Ahmedabad. Today, SIHL ranks among the top most players in Gujarat in retail stock broking area with 45 branches, 350 franchisee across India and providing service to more than 1,25,000 clients.